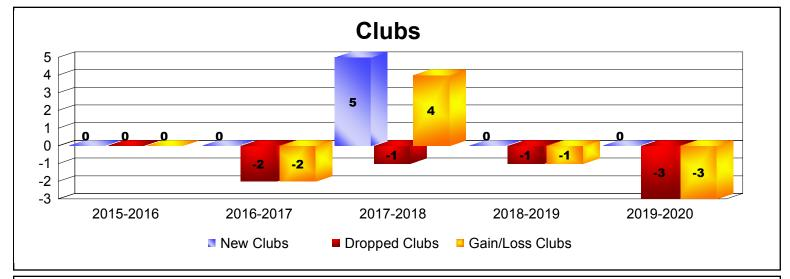
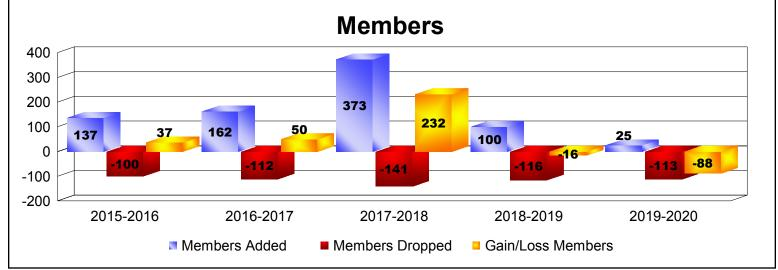
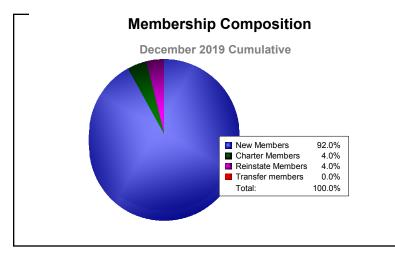
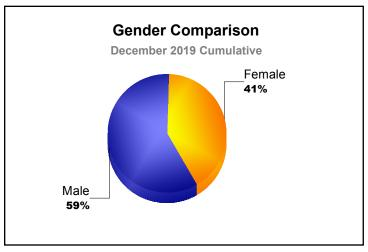
District 115CN As of December 2019 Cumulative

Year	New Clubs	Dropped Clubs	Gain/ Loss Clubs	New Members	Charter Members	Reinstate Members	Transfer Members	Total Member Added	Total Members Dropped	Gain/ Loss Members
2015-2016	0	0	0	133	0	2	2	137	-100	37
2016-2017	0	-2	-2	148	3	9	2	162	-112	50
2017-2018	5	-1	4	232	118	21	2	373	-141	232
2018-2019	0	-1	-1	96	3	0	1	100	-116	-16
2019-2020	0	-3	-3	23	1	1	0	25	-113	-88
Average	1	-1	0	126	25	7	1	159	-116	43









MBR0065 Page 1 of 1 1/6/2020 4:36:04AM